Digitally Connected Commuter: Tracking the Rising Use of Personal Electronic Devices on Commuter Trains

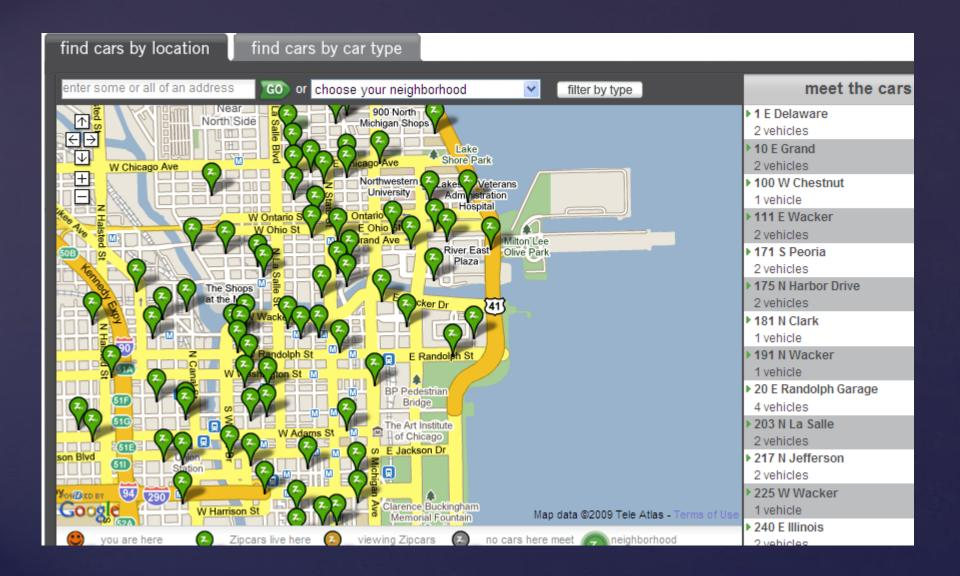


Joseph P. Schwieterman Matthew Michel Chaddick Institute for Metropolitan Development



Digital Conveniences and Mobility










Table 1 Types of Activity Recorded

1. *Audio Activities*: Devices, such as cell phones or CD players, which can be used with earphones, speakers, or headsets, that are being used strictly for an audio function.

2. Visual or Audiovisual Activities on Devices, not including iPads, Kindles and other Tablet Use: Visual or audiovisual features, such as laptop computers, Blackberries and other smart phones, DVD players, and iPods. (This category includes any traveler looking at an LCD screen for the purpose of engaging in an activity more substantial than placing a phone call).

3. *Visual or Audio-Visual Activities on iPads, Kindles and other Tablets:* Same as Category 2 except focusing specifically on tablet usage. This final category was newly-introduced last year to better calculate how small and lightweight devices affect traveler behavior.


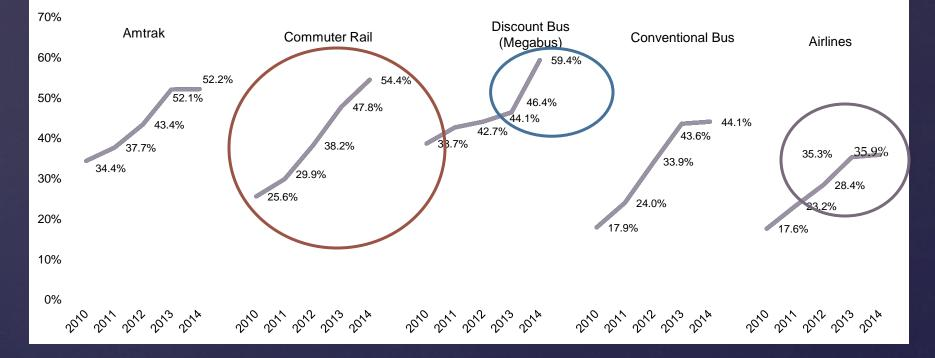
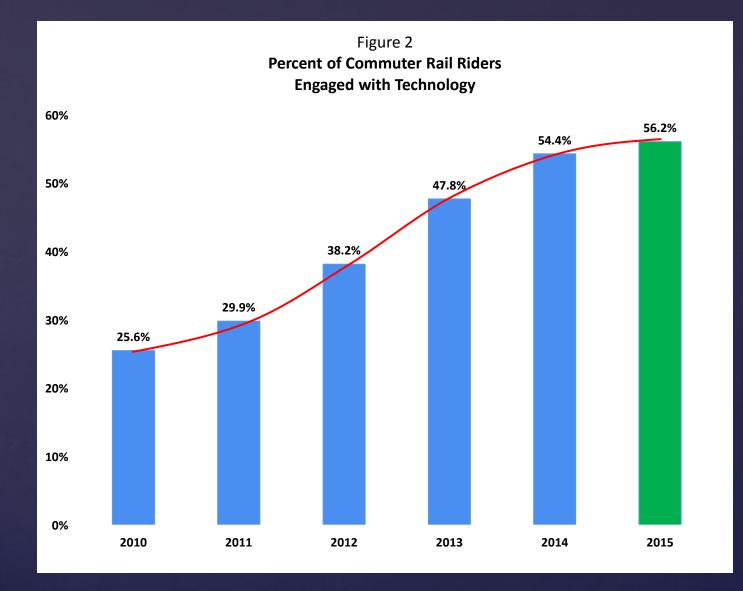
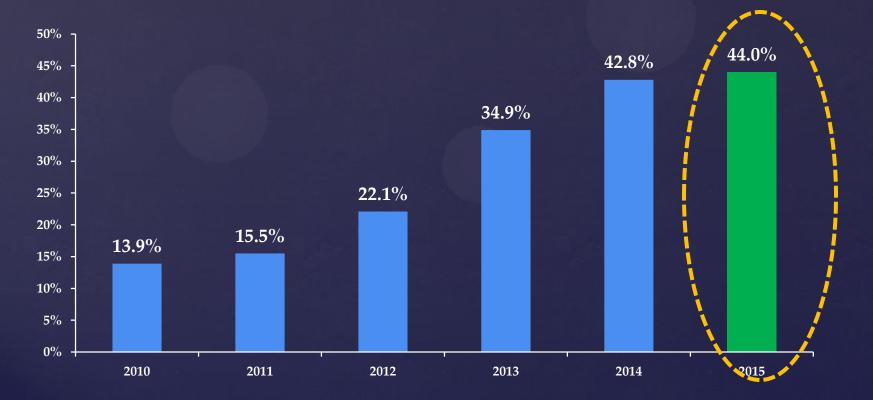


Figure 1 Passenger Use of Personal Electronic Technology by Mode 2010- 2014



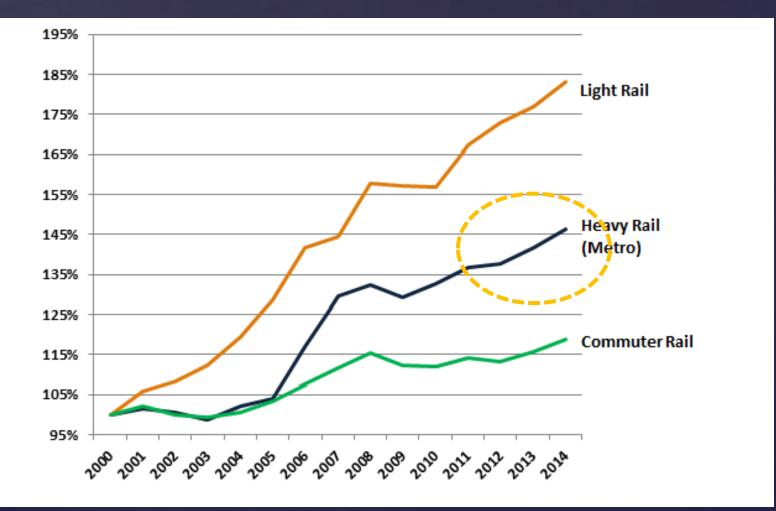


Percent of Chicago Commuter Rail Riders at Observed Points Engaged in Electronic Tasks Illegal When Driving





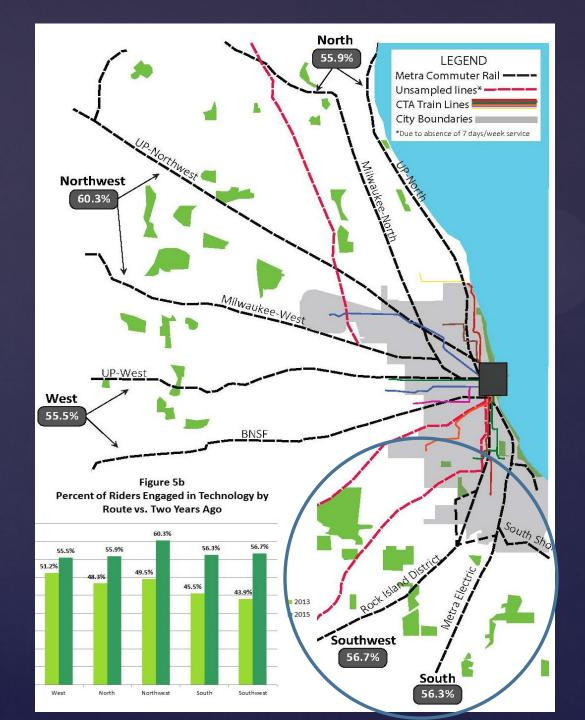
Explaining Rail Transit Growth



Question added to survey of 15,000 East Coast and Pacific Northwest travelers to determine link between:

- Value traveler places on having access to the internet while traveling

- Propensity to travel by bus and rail



How Important is Wi-Fi?







